

Contents

1

EM fundamentals remain resilient

Preferring front-end carry in quality high yield

Turning more bullish on EM FX

Attractive real EM local rates

5

Risks

Investment themes for emerging market debt - Q2 2025

Growth leadership rotation to benefit fundamentally resilient EM, but multiple macro cross-currents at play.

EM local currency is supported by **attractive real rates.** We prefer idiosyncratic opportunities.

A preference for front-end carry in quality high yield (HY) names in EM hard currency sovereign and corporate credit.

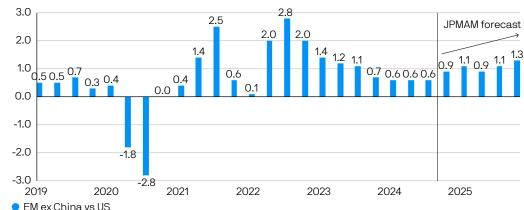
Turning more bullish EM foreign exchange (FX) but prefer EUR-based resurgence trades.

Risks: tariffs/trade uncertainty and other Trump policies (fiscal); changes to Federal Reserve (Fed) path, tightening US financial conditions; oil.

1 - EM fundamentals remain resilient

Healthy EM growth differential vs DM

(EM ex China - US real GDP growth, %, 2 quarters moving average)



We expect emerging markets (EM) to grow by 4% in 2025 and the difference between EM excluding China and the US to increase to a healthy 1.1-1.3% in the second half of 2025.

US exceptionalism is fading as a slowing US economy and policy uncertainty brings back recession fears. However, support can be found with significant EU stimulus, which should support emerging European countries.

China is also slowing led by a decline in net exports. Yet **China is pivoting its economy** to offset tariff headwinds with fiscal policy support and domestic demand expansion.

EM country fundamentals remain resilient with fiscal consolidation and public debt at manageable levels. Credit rating agencies are taking note with significantly more upgrades than downgrades in 2024, a trend we expect to continue in 2025.

Source: J.P. Morgan Asset Management, International Monetary Fund (IMF). As of March 2025. Opinions, estimates, forecasts, projections and statements of financial market trends that are based on current market conditions constitute our judgment and are subject to change without notice. There can be no guarantee they will be met.

2 - Attractive real EM local rates

Local real yields at long-term highs Real yields 4.50 3.59 3.50 2.50 1.50 0.50 -0.50 -1.50Dec-14 Dec-16 Dec-18 Dec-20 Dec-22 Dec-24 EM 18 Avg USD (TIIPS) EM 18 vs USD

Real yields in EM local are at decade high levels. These extreme levels are a combination of two factors. Firstly, inflation has declined significantly across regions after peaking in the Covid pandemic where EM central banks hiked quickly and aggressively. This allowed EM central banks better quality to cut rates sooner than DM central banks, though the pace of cuts slowed towards the end of 2024 with geopolitical uncertainties on the horizon.

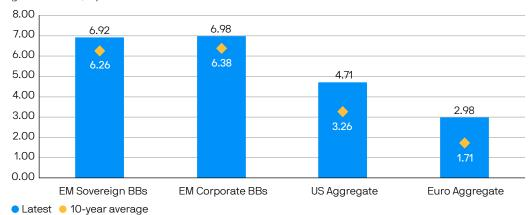
As such, restrictive policy rates remain in place today giving **EM central banks ample room to cut rates** when needed if economic difficulties arise. On the other hand, if the current soft-landing environment persists then investors are able to capture high real yields vs developed markets.

Source: Bloomberg, J.P. Morgan Asset Management. As of 21 March 2025. EM 18 = 10Y Bonds in (ZAR HUF PLN CZK RON ILS IDR INR THB MYR CNY KRW PHP BRL COP MXN CLP PEN). US Treasury 10 Year Inflation Indexed Bond.

3 - Preferring front-end carry in quality high yield

Balancing quality and attractive diversified carry in BB's

(yield to worst, %)



The insatiable search for yield remains top of mind for investors. Core rates remain high, supporting valuations while spreads are tight across fixed income market, leading to a difficult search for value.

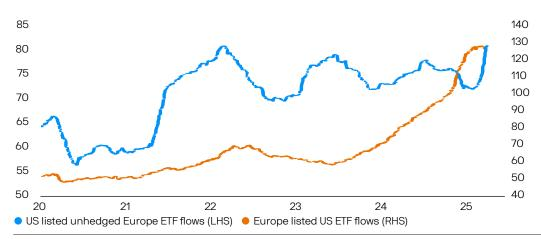
We find value in the shorter duration, upper high yield part of the EM hard currency market. The securities we like are primarily rated BB by credit rating agencies and have the fundamental strength to transition to investment grade in the near future. Such countries include Paraguay, Oman and Guatemala.

Whether sovereigns or corporates, we find that these **BB issuers** provide a nice balance of yield pickup vs developed market bonds, while remaining shorter duration in these securities provides protection from short-term market volatility.

Source: J.P.Morgan Asset Management, as of 28 March 2025. EM Sovereign: JPM EMBI Global Diversified. EM Corporate: JPM CEMBI Broad Diversified. US Aggregate: Bloomberg US Aggregate. Euro Aggregate: Bloomberg Euro-Aggregate. Indices do not include fees or operating expenses.

4 – Turning more bullish on EM FX

Equity investors are turning to non-USD assets



Equity investors have been increasingly turning away from USD assets. This, coupled with US dollar overvaluation, leads us to be biased to hold a long EM FX position.

Specifically, we **like higher quality FX**, mainly from Asia and emerging Europe. Meanwhile, we are being more tactical with those currencies which exhibit more "high beta" returns.

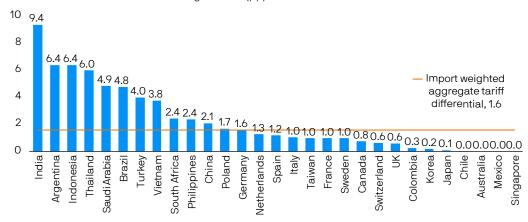
Most EM countries have battled capital outflows throughout the years of US exceptionalism. The US has experienced years of foreign inflows into equity and bond markets which have the potential to reverse as the US economy slows and if US rates fall. We are **more selective on Latin America** due to the uncertainty around the commodity outlook affecting demand for the currencies of the region.

Source: Bloomberg, Goldman Sachs, EPFR as of March 2025.

5 - Risks

Tariff differential by country: some larger EM economies at risk

Positive bilateral tariff differentials against US (pp)



Tariffs are the hot headline within geopolitics at the moment and some see them as the main risk to emerging markets. **We find the situation nuanced** where reciprocal tariffs are more of an issue for select countries rather than the global macro environment.

Some larger EM countries such as India, Argentina and Indonesia are at risk if further tariffs are introduced.

Many EM countries generally have higher tariff differentials than DM countries. **Yet** the highest tariff countries are larger closed economies and so less impacted if these tariffs are introduced.

Source: UBS, World Bank as of March 2025

NOT FOR RETAIL DISTRIBUTION: This communication has been prepared exclusively for institutional, wholesale, professional clients and gualified investors only, as defined by local laws and regulations. This is a promotional document and is intended to report solely on investment strategies and opportunities identified by J.P. Morgan Asset Management and as such the views contained herein are not to be taken as advice or a recommendation to buy or sell any investment or interest thereto. This document is confidential and intended only for the person or entity to which it has been provided. Reliance upon information in this material is at the sole discretion of the reader. The material was prepared without regard to specific objectives, financial situation or needs of any particular receiver. Any research in this document has been obtained and may have been acted upon by J.P. Morgan Asset Management for its own purpose. The results of such research are being made available as additional information and do not necessarily reflect the views of J.P. Morgan Asset Management. Any forecasts, figures, opinions, statements of financial market trends or investment techniques and strategies expressed are those of J.P. Morgan Asset Management, unless otherwise stated, as of the date of issuance, Investment involves risks. Any investment decision should be based solely on the basis of any relevant offering documents such as the prospectus, annual report, semi-annual report, private placement or offering memorandum. For further information, any questions and for copies of the offering material you can contact your usual J.P. Morgan Asset Management representative. Both past performance and yield are not a reliable indicator of current and future results. There is no guarantee that any forecast will come to pass. Any reproduction, retransmission, dissemination or other unauthorized use of this document or the information contained herein by any person or entity without the express prior written consent of J.P. Morgan Asset Management is strictly prohibited. J.P. Morgan Asset Management or any of its affiliates and employees may hold positions or act as a market maker in the financial instruments of any issuer discussed herein or act as the underwriter, placement agent or lender to such issuer. The investments and strategies discussed herein may not be appropriate for all investors and may not be authorized or its offering may be restricted in your jurisdiction, it is the responsibility of every reader to satisfy himself as to the full observance of the laws and regulations of the relevant jurisdictions. Prior to any application investors are advised to take all necessary legal, regulatory and tax advice on the consequences of an investment in the products. Securities products, if presented in the U.S., are offered by J.P. Morgan Institutional Investments, Inc., member of FINRA, J.P. Morgan Asset Management is the brand for the asset management business of JPMorgan Chase & Co. and its affiliates worldwide. To the extent permitted by applicable law, we may record telephone calls and monitor electronic communications to comply with our legal and regulatory obligations and internal policies. Personal data will be collected, stored and processed by J.P. Morgan Asset Management in accordance with our privacy policies at https://am.ipmorgan.com/global/privacy. This communication is issued by the following entities: In the United States, by J.P. Morgan Investment Management Inc. or J.P. Morgan Alternative Asset Management, Inc., both regulated by the Securities and Exchange Commission; in Latin America, for intended recipients' use only, by local J.P. Morgan entities, as the case may be; in Canada, for institutional clients' use only, by JPMorgan Asset Management (Canada) Inc., which is a registered Portfolio Manager and Exempt Market Dealer in all Canadian provinces and territories except the Yukon and is also registered as an Investment Fund Manager in British Columbia, Ontario, Quebec and Newfoundland and Labrador. In the United Kingdom, by JPMorgan Asset Management (UK) Limited, which is authorized and regulated by the Financial Conduct Authority; in other European jurisdictions, by JPMorgan Asset Management (Europe) S.à r.l. In Asia Pacific ("APAC"), by the following issuing entities and in the respective jurisdictions in which they are primarily regulated: JPMorgan Asset Management (Asia Pacific) Limited, or JPMorgan Funds (Asia) Limited, or JPMorgan Asset Management Real Assets (Asia) Limited, each of which is regulated by the Securities and Futures Commission of Hong Kong; JPMorgan Asset Management (Singapore) Limited, (Co. Reg. No. 197601586K), this advertisement or publication has not been reviewed by the Monetary Authority of Singapore; JPMorgan Asset Management (Taiwan) Limited; JPMorgan Asset Management (Japan) Limited, which is a member of the Investment Trusts Association, Japan, the Japan Investment Advisers Association, Type II Financial Instruments Firms Association and the Japan Securities Dealers Association and is regulated by the Financial Services Agency (registration number "Kanto Local Finance Bureau (Financial Instruments Firm) No. 330"); in Australia, to wholesale clients only as defined in section 761A and 761G of the Corporations Act 2001 (Commonwealth), by JPMorgan Asset Management (Australia) Limited (ABN 55143832080) (AFSL 376919). For UK only: Sustainability-related terms in this communication follow JPMAM's methodologies and application of the EU Sustainable Finance Disclosure Regulation, not the UK Sustainability Disclosure Regulations and investment labels regime. For U.S. only: If you are a person with a disability and need additional support in viewing the material, please call us at 1-800-343-1113 for assistance. Copyright 2025 JPMorgan Chase & Co. All rights reserved. For Malaysia, Philippines, Brunei, Thailand, Indonesia, India, Vietnam, Bhuthan and Korea only: This document is provided in response to your request. This document is for informational purposes only and does not constitute an invitation or offer to the public. This document including any other documents in connection are for intended recipients only and should not be distributed, caused to be distributed or circulated to the public. This document should not be treated as a prospectus or offering document and it has not be reviewed or approved by regulatory authorities in these jurisdictions. It is recipient's responsibility to obtain any regulatory approvals and complying with requirements applicable to them.

LV-JPM56466 | 04/25 | 70430409-9053-11ef-96fc-6b49cb80d0b8